Welcome to South West Herts Schools Consortium













Send the completed form to:

South West Herts School Tests, PO Box 2439, WATFORD WD18 1UZ

Please include a stamped addressed envelope if you would like an acknowledgement.

Section 1.	Parent/Guardian details.		
Title:	Mr/Mrs/Miss/Ms		
Forename(s):			
Surname:			
Home Address	Please give the address where you live with the child you are registering.		
House/ Flat Name or Number			
Street Name:			
Town:			
County:			
Postcode:			
Phone Day:			
Phone Eve:			
Phone Mobile:			
How many children are you registering?	If registering more than one child, please ask for another form.		

Each child will be allocated a school at which to sit the test(s).

This has nothing at all to do with the schools

you decide to apply for next term.

Welcome to South West Herts Schools Consortium

Signature:

Date:













# Please note your child should have a date of birth between the date range from 01.09.2004 to 31.8.2005 inclusive, if the date of birth falls outside of this range, please contact any Admission Secretary.

Section 2.	riease enter details about the child.
Forename:	
Surname:	
Date of Birth: (dd/mm/yyyy)	
Gender (M or F):	
Current School Name:	
Current School Postcode:	
	Please tick below next to each test you wish the child to take.
Register for academic test:	
Register for music test:	
Register for sport test (Queens' School only):	
Register for technology test (Bushey Meads School only):	
Please check ALL the info	ormation provided in the form is accurate.

By submitting this registration form I give express consent to allow Personal Data of my child to be lawfully shared with the testing provider and all other schools administering the test, for the purposes of ensuring the testing process and result service are efficient and accurate.

If you consider that your child might be disadvantaged under the terms of the Disability Discrimination Act, or has special educational needs which require the test centre to make particular provision for the tests, you must provide written evidence of this from your child's current school Headteacher. This evidence must be sent immediately after registering for the test. Please send the written evidence to Test Co-ordinator, South West Herts Schools Tests, PO BOX 2439, WATFORD, WD181UZ. Please include a copy of the completed paper registration form. It is very important that you do this so the paperwork is received by Friday 26th June, at the latest.

Welcome to South West Herts Schools Consortium













### Important Dates

Registration Closes	Friday 19th June 2015	
Date of Test Venue Notifications to Parents	Monday 6th July 2015	
SEN Notification Date	Immediately after registering please send a copy of	
	the test registration confirmation email along with	
	written evidence from your Primary School Head	
	to Test Co-ordinator, South West Herts Schools	
	tests, PO Box 2439, Watford WD18 1UZ, latest by	
	Friday 26th June.	
Academic Test	Saturday 5th September	
Music Test	Tuesday 15th September	
Sports (Queens' School Only) The PE Aptitude Test is for	Friday 18th September or Tuesday 22nd	
applicants to Queens' School only. Owing to the	September.	
overwhelming response to this test, we stress that only those		
with exceptional sporting ability and who live within our	In order to accommodate the high number of	
catchment area (WD3-WD7, WD17-WD19, WD23-WD25,	applicants, the test will be on <b>Friday 18th</b>	
AL2 (South of M25), HA6, HA5 3**, HA5 4**, HA3 6**,	September 2015 and Tuesday 22nd September	
HA7 3**, HA7 4**) have a realistic chance of achieving a	2015. Tests dates will be allocated on an	
	1	
will be attending Queens' School at the time of	No other dates are available.	
admission need not apply for this test.		
Technology (Bushey Meads School Only)	Saturday 19th September	
Children who have a sibling who will be attending Bushey		
Meads School at the time of admission need not apply for		
this test.		
Start of Second round music tests	Week commencing Monday 28th September	
Scores Notified to parents	Monday 19th October	







Queen's School 01923 224465



Rickmansworth School 01923 773296



St Clement Danes School 01923 284169



The Watford Grammar Schools Boys: 01923 208900 Girls: 01923 223403

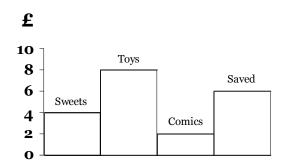
## The Mathematics Test assesses National Curriculum Mathematics at Key Stage 2

### **MATHEMATICS TEST - SPECIMEN QUESTIONS**

- 1. A girl buys a pen for 57p and a writing pad for £1.59. She pays with a £5 note. How much change does she receive?
- **2.** Write down the missing number in the following pattern.


4 7 12 19 \_\_\_\_ 39

**3.** A boy was given a present of £20 by his uncle. The bar chart shows how he used the money.



What percentage of the money did he save?

**4.** The garden shown in the diagram below has a path of 1m wide on two of its sides. What is the area of the path?

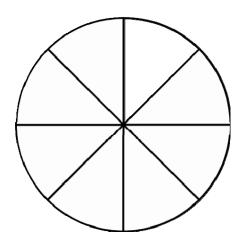


1m

**5.** Write down the number which should go in the box.

$$2 \times D + 7 = 29$$

**6.** Shade in 3/4 of the circle





# Verbal Reasoning Familiarisation Booklet

### **Information**

This familiarisation booklet is designed to inform you about your upcoming assessment in order to:

- Give a feel for the appearance of the actual assessment.
- Introduce some of the symbols and phrases used in the assessment.
- Inform you of the invigilation procedure.
- Highlight the range of answer formats used in the assessment.

This booklet also includes examples to indicate the range of skills required to complete the assessment and the manner in which questions are answered. This familiarisation sheet is NOT definitive and the inclusion of any question types does not imply that they will be found in the final assessment.

### Information about the assessments

- The page number appears at the top corner of each page.
- The title of each section is provided on the top line of each page.

Instructions at the bottom of the page inform you:

- If you can continue to the next page.
- When you have reached the end of a section.
- When you must wait for further instructions.

Timings for each section are provided on each example page.

Example instructions are shown at the bottom of this page.

Please note: there are no commercially available practice test papers provided for these assessments.

### Symbols and phrases used in the assessments



Symbol Description:

Time allowed for the section.



Symbol Description

Go to the next pag



Symbol Description:

Do not turn the page until you are told to do so.



Symbol Description:

Stop working and await instructions.

### What will happen on the test day

On the day of the assessment you should be aware of the following:

- You will be shown to your seat when you enter the test room.
- Do not open the booklet until you are told to do so.
- · You must remain silent throughout the test.
- You must not turn to look at children seated behind you or to the side of you.
- You will be asked before the test begins if you have any questions.

### **Equipment required for the assessment:**

You will need an HB pencil, an eraser and a pencil sharpener.

### You MUST NOT bring the following equipment into the assessment:

A calculator, scrap paper, protractor, mobile phone, recording equipment or study notes.

### How the test works

- The verbal paper will be administered within about one hour.
- Before the assessment begins, you will be asked to enter your personal details on the front cover.
- All instructions will be provided to you in the test room by the invigilator.
- When your invigilator tells you to do so, check that the booklet is complete and that there are no missing pages.
- You must enter all of your answers inside the test booklet. There is no separate answer sheet.
- The paper comprises several individually timed sections.
- You will be given examples describing how to answer the questions at the start of each section.
- You can refer to the example page as often as you wish.
- Before each section begins, the invigilator will tell you how long you have to complete each section and how
  many questions there are to complete within that time limit.
- You should attempt as many of the questions as you can. If you come across a question you cannot answer, move on to the next question until you reach the end of the section.
- Make sure you mark your answers clearly. If you make a mistake, rub out your answer and try again.
- If there is time left at the end of a section, you can review your answers. You can go back and answer any questions you have missed but only within that section. You must not attempt to go back to previous sections.

Go to the next pag



# Here are some examples of the types of questions that may appear in the test In the following text, some of the words are not complete. Please complete these words by filling in the missing letters. Write your answers in the boxes. Use one letter per box and use all the boxes. If there is one thing everyone claims to know a lot about, it's the weather. There isn't a man, woman or child who hasn't at some point felt the need to discuss the erature being too hot or cold, or the climate being too dry or wet with the person still a in ing next to them. We are also prone to comparing the weather year on year, often child in g next to them. We are also prone to comparing the weather year on year, often child in g next to them. We are also prone to comparing the weather year on year, often child in g next to them. We are also prone to comparing the weather year on year, often child in g next to them. We are also prone to comparing the weather year on year, often child in g next to them. We are also prone to comparing the weather year on year,

In the following passage, choose the words that BEST complete the passage. Please shade the box beside the word that correctly completes each sentence.					
☐ but ☐ place ☐ thirteen  In the past, religious ☐ and ☐ military ceremonies took ☐ charge in Venice throughout the ☐ future ☐ with ☐ off ☐ twelve					
destroyed					
parade would line the ancient streets in order to find a glimpse of the event taking place. cheer catch					
10 ☐ ceases This tradition ☐ expires to this day. ☐ continues					

Go to the next pag



### Page 3

Shade in the box under the word that means the <b>OPPOSITE</b> of the word on the left. There is only one right answer for each question.						
Exa	ımple					
	enormous	cheap □⊐	tiny	lively □	terrible □	happy
The	correct answer is ting	y.				
11	love	hate □	help □	avoid □	finish	shout
12	refuse	believe	discover	control	allow □	suggest
13	happy	smart □	sad □	shallow □	simple	shy □
14	complete	unused □	unusual □	unfinished □	unknown	unlit
15	wake	creep	peep	bleep □	deep	sleep

STOP WORKING. You may check your answers in this section only.



					Answers
S	ьесога	Ol	continues	aleep	
•	mor\$e	6	catch	bədsininu 1	
E	emplaining	8	ənil	pes EI	
7	gnibnott	L	special	wolls 21	
L	temperature	9	decorated	11 hate	